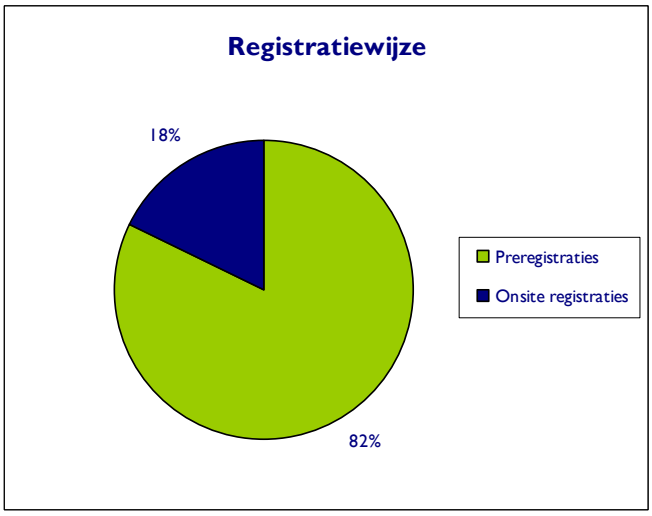
Registratiewijze
18%
82%
Preregistraties
Onsite registraties

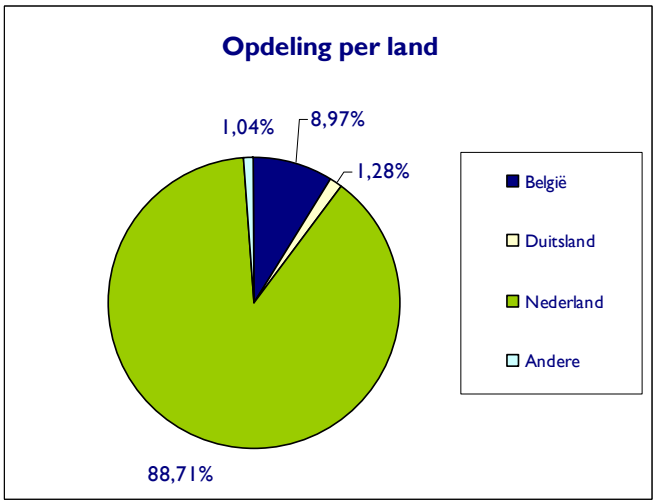
Opdeling per land
1,04%
8,97%
1,28%
88,71%
België
Duitsland
Nederland
Andere

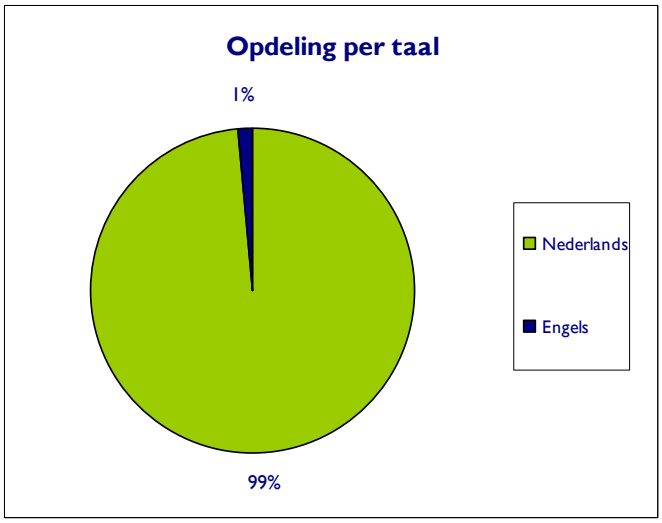
Opdeling per taal
1%
99%
Nederlands
Engels

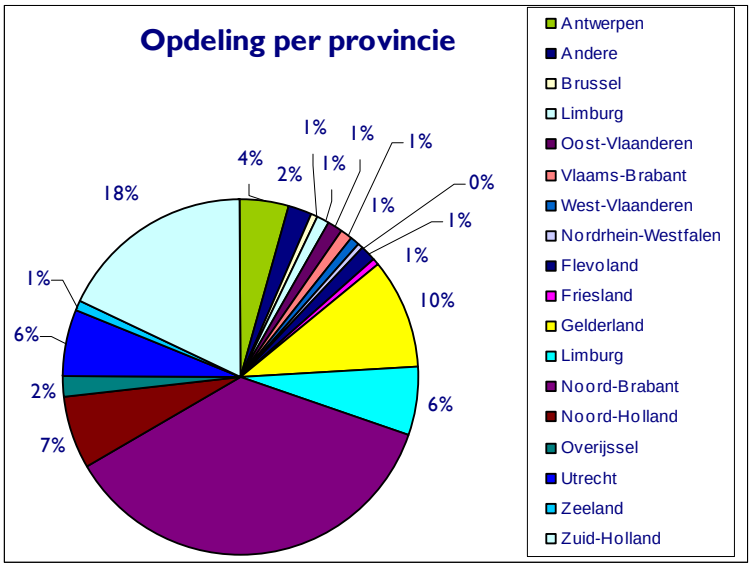
Opdeling per provincie
4%
2%
1%
1%
1%
1%
0%
1%
1%
10%
6%
18%
1%
6%
2%
7%
Antwerpen
Andere
Brussel
Limburg
Oost-Vlaanderen
Vlaams-Brabant
West-Vlaanderen
Nordrhein-Westfalen
Flevoland
Friesland
Gelderland
Limburg
Noord-Brabant
Noord-Holland
Overijssel
Utrecht
Zeeland
Zuid-Holland

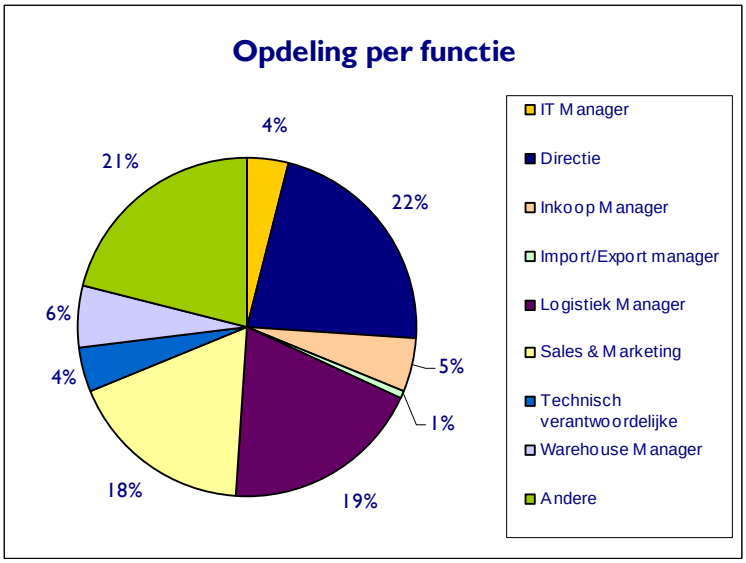
Opdeling per functie
4%
22%
5%
1%
19%
18%
4%
6%
21%
IT Manager
Directie
Inkoop Manager
Import/Export manager
Logistiek Manager
Sales & Marketing
Technisch verantwoordelijke
Warehouse Manager
Andere

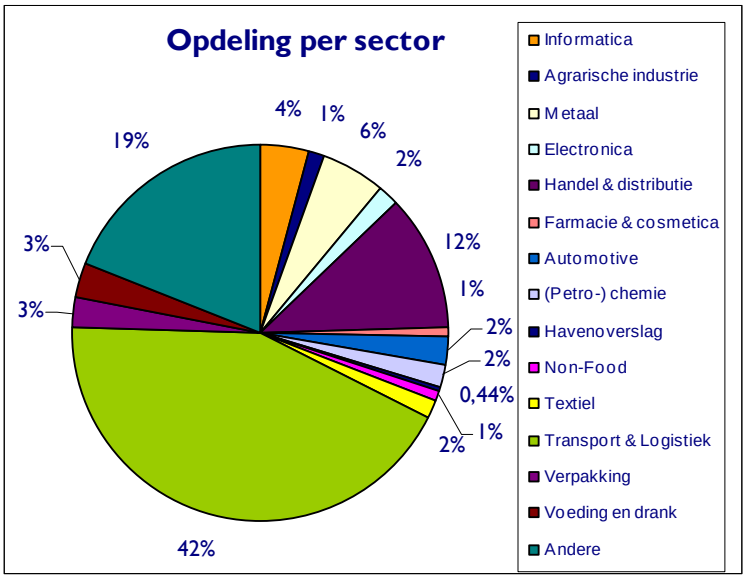
Opdeling per sector
4%
1%
6%
2%
12%
1%
2%
2%
0,44%
1%
2%
42%
3%
3%
19%
Informatica
Agrarische industrie
Metaal
Electronica
Handel & distributie
Farmacie & cosmetica
Automotive
(Petro-) chemie
Havenoverslag
Non-Food
Textiel
Transport & Logistiek
Verpakking
Voeding en drank
Andere

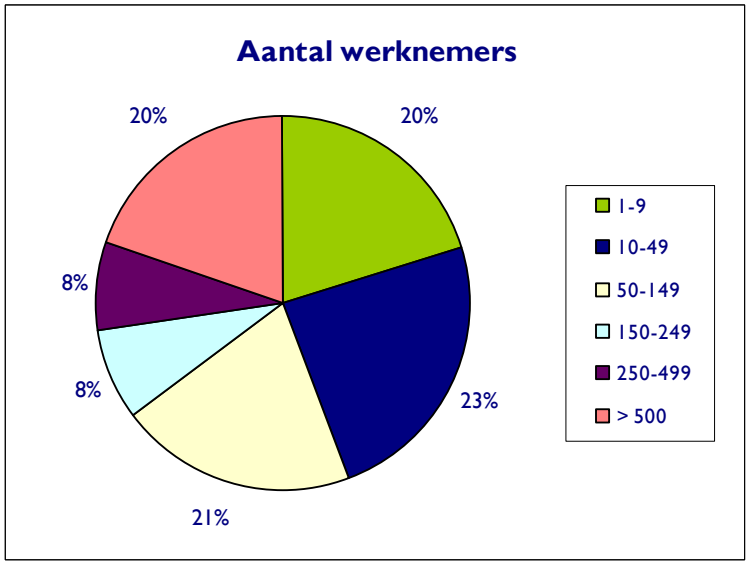
Aantal werknemers
20%
20%
23%
21%
8%
8%
1-9
10-49
50-149
150-249
250-499
> 500